BORAL ROOF TILES Build something great[™]



ROOF TILES NSW & ACT

March 2017

Contents

Introduction	2
Why Choose Roof Tiles	3
Common Tile Traits	5
How to Choose a Roof Tile	7
Designer Ceramic Tiles	
Shingle	12
Artline	14
Wave	15
Classic Terracotta Tiles	
French	18
Swiss	22
Concrete Tiles	
Vogue	24
Linea	24
Contour	26
Slimline	27
Macquarie	29





Introduction

The roof is usually the largest surface area of a house and materials selection will impact both performance and aesthetic longevity.

The range of ceramic, terracotta and concrete roof tiles available from Boral provide homeowners with enhanced flexibility in roof design. There are many profile and colour varieties to select from to suit your home's architectural style. So the choice is yours! Choose from Boral's exceptional and long lasting Terracotta roof tiles, the sharp modern look of our Ceramic designer tiles or the attractive and affordable Concrete roof tile range.



Why Choose Roof Tiles?



DESIGNER CERAMIC TILES

SHARP LOOKS FOR A MODERN HOUSE

Accentuates the clean lines of a modern house. Our designer ceramic tiles are a unique alternative to a metal roof.

PERMANENT GLAZE

Kiln fired at 1100°C to turn natural clay and colour oxides to permanent ceramic tiles with a beautiful satin glaze finish.

60 YEARS WARRANTY

Premium products with a premium warranty.



CLASSIC TERRACOTTA TILES

TIMELESS LOOK FOR TRADITIONAL HOUSES

The timeless-looking tile that suits traditionallooking houses regardless of whether they're brand new or 50 years old.

PERMANENT COLOUR

Terracotta tiles are also kiln fired at high temperatures to give permanent matt or gloss finishes.

50 YEARS WARRANTY

Built to last and to withstand harsh climatic conditions and marine environments.



CONCRETE TILES

WIDEST RANGE OF COLOURS AND PROFILES

With 5 profiles and 13 colours to choose from, there's a tile that's just right for your home!

ECONOMICAL

Our concrete tiles are priced to suit most budgets.

20 YEARS WARRANTY

Concrete tiles are suitable for all environments, including marine and bushfire prone areas.



Common Traits For All Our Tiles

1 DESIGN FLEXIBILITY

The extensive range and unique design of individual tile profiles mean enhanced flexibility in roof design to complement a wide range of architectural styles and specifications. Terracotta, ceramic and concrete roof tiles offer a different aesthetic and surface finish.

2 THERMAL PERFORMANCE

Roof tiles can help you enjoy more comfortable living in summer and winter. The thermal mass of clay and concrete materials when used correctly can result in advantageous insulation properties, in addition to considerations such as sarking and overall solar design.

3 ACOUSTIC PERFORMANCE

The density of tiles helps reduce external sound such as aircraft and road noise and, particularly, rain and hail.

4 LOW MAINTENANCE

Once tiles are installed there is little maintenance required as they don't rust or corrode. Should a section of the roof ever be damaged, there is the added advantage of individual tile replacement.

5 FIRE RESISTANCE

Terracotta, ceramic and concrete roof tiles are made from non-combustible materials and can safely be used in bushfire prone areas, including the highest prone areas (BAL-FZ), when installed to Australian Standards.

6 SALT-SAFE & FROST RESISTANT

Terracotta, ceramic and concrete roof tiles are salt-safe and frost-resistant, making them suitable for any location, including harsh marine areas.

7 WIND RESISTANCE

The weight of the roofing material itself impacts performance in high wind areas. The dead load of roof tiles reduces the impact of uplift pressures in comparison to lighter-weight materials.¹



How to Choose a Roof Tile

STEP 1: MATERIAL

Your choice of material will come down to a personal preference in shape, colour and finish. Our full range of tiles are built to last, with a 60-year guarantee on our Designer Ceramic tiles, a 50-year guarantee on Classic Terracotta and a 20year guarantee on concrete tiles. Some customers prefer the natural beauty and colour retention of terracotta or the streamline, modern look of ceramic, while others appreciate the versatility of concrete.

STEP 2: PROFILE

A tile's profile refers to its shape and design. Boral roof tile profiles range from smooth flat tiles to prominent undulations or waves on the surface of the tile. Key considerations when choosing a tile profile will be the pitch of your roof as well as its style. Below is a chart to help you choose a profile for your tiles. You will need to find out the pitch of your roof when selecting a profile as some tiles require a minimum pitch.

DESIGNER CERAMIC PROFILE GUIDE

CONTEMPORARY FLAT TILES SHAPED TILES Shingle Wave Artline French Swiss **Minimum Pitch: Minimum Pitch: Minimum Pitch: Minimum Pitch:** Minimum Pitch: Without sarking 20°, With sarking 18° With sarking 18° With sarking 18° With sarking 15° With sarking 18° **CONCRETE PROFILE GUIDE** FLAT TILES SHAPED TILES

With sarking 15°

Slimline Macquarie Contour* **Minimum Pitch: Minimum Pitch:** Minimum Pitch: Without sarking 20°, Without sarking 20°, Without sarking 20°,

With sarking 15°

With sarking 15°

CLASSIC TERRACOTTA

PROFILE GUIDE

Note

Vogue

Minimum Pitch:

With sarking 20°

Without sarking N/A,

Maximum rafter length at the minimum pitch is 4.5 metres. 1.

Linea

Minimum Pitch:

With sarking 20°

Without sarking N/A,

2. N/A means sarking is mandatory. З.

*To be laid in a cross bond on pitches 20° and lower.

Boral offers a palette of warm, cool and neutral tones in both its ceramic, terracotta and concrete ranges. Mix and match your roof tile with fascia, gutter and brick colours at www.boralsampler.com.au.

Not only is there a large assortment of colours on offer, there are four finishes available in terracotta, ranging from matt through to glazed. For concrete tiles, choose from the vibrancy of our 'Colour-On' application or the longevity of 'Colour-Through'.

AVAILABLE CONCRETE TILE COLOURS

COLOUR	VOGUE	LINEA	CONTOUR	SLIMLINE	MACQUARIE
CHARCOAL GREY	\checkmark	\checkmark	\checkmark		
CLASSIC RED					\checkmark
DARK CHOCOLATE					\checkmark
EBONY			\checkmark	\checkmark	\checkmark
GUNMETAL	\checkmark		\checkmark	\checkmark	\checkmark
OCHRE				\checkmark	\checkmark
PEAT			\checkmark		
QUARTZ			\checkmark		\checkmark
SHALE	\checkmark		\checkmark	\checkmark	
STONEWALL	\checkmark				\checkmark
TAUPE	\checkmark		\checkmark		
TWILIGHT	\checkmark				\checkmark
WALNUT			\checkmark		\checkmark

AVAILABLE DESIGNER CERAMIC TILE COLOURS

COLOUR	SHINGLE	ARTLINE	WAVE
EARTH	\checkmark	\checkmark	\checkmark
FOSSIL	\checkmark	\checkmark	\checkmark
ONYX	\checkmark	\checkmark	\checkmark
BLUESTONE	\checkmark	\checkmark	\checkmark
BASALT	\checkmark	\checkmark	\checkmark
NIGHT QUARTZ	\checkmark	\checkmark	\checkmark
ECLIPSE	\checkmark	\checkmark	\checkmark
ASPHALT	\checkmark	\checkmark	\checkmark

AVAILABLE CLASSIC TERRACOTTA TILE COLOURS

COLOUR	FRENCH	SWISS
ANTIQUE BRONZE	\checkmark	
AUTUMN LEAF	\checkmark	\checkmark
BARLEY STONE	\checkmark	
BURGUNDY	\checkmark	
COTTAGE RED	\checkmark	
CRIMSON BLAZE	\checkmark	\checkmark
EBONY	\checkmark	\checkmark
ECLIPSE	\checkmark	
FEDERATION	\checkmark	
FELDSPAR	\checkmark	
FIRE GLOW	\checkmark	
GHOST GUM GREY	\checkmark	
JAFFA RED	\checkmark	
MAHOGANY	\checkmark	\checkmark
SIENA RED	\checkmark	
SLATE GREY	\checkmark	\checkmark
SUNSET RED	\checkmark	
SYDNEY RED	\checkmark	\checkmark
WILD CHOC	\checkmark	

STEP 4: ACCESSORIES

SARKING

Sarking is a reflective foil that is recommended for all tiled roofs. Sarking improves thermal efficiency by reducing the need for heating and cooling devices. It also helps keep moisture out by acting like a second skin. Sarking assists by moving any moisture into the gutters and helps protect the home interior. Sarking must be installed before the tiles are placed on the roof.

ROOF VENTS

In summer the roof space absorbs and stores heat when it is least needed. Roof vents improve thermal efficiencies by purging hot air and this reduces the need for cooling devices.

ACCESSORIES FOR DESIGNER CERAMIC

Accent ridging is a low-line ridge system to enhance tiles. Whether flat or shaped in tile profile, Accent Ridging seamlessly aligns ridge capping end-to-end in one smooth line without steps. The accent ridge has been formulated for designer ceramic tiles and is an essential part of the overall look. Boral recommends accent ridges to be used on all designer ceramic roofs.

ACCESSORIES FOR CLASSIC TERRACOTTA

Depending on the style of your house and design of the roof, Boral offers other ways to finish off ridges and apexes as well as some more traditional crests and finials.


ACCESSORIES FOR CONCRETE TILES

Boral's Streamline Ridge[®] roofing system creates a smooth, sleek finish to your roof and a contemporary look to your home. Create an integrated look across your home. The system can be used with any Boral concrete roof profile, and is available in all concrete roof tile colours. The low ridge profile may assist where height restrictions apply.



STEP 5: INSTALLATION

To be sure your roof is installed to Boral specifications we recommend our own supply-and-fix service or an established installer from the Boral installer network. For more information on new homes, renovations, extensions and re-roofing projects, or for a referral to an installer near you call Boral Roofing 1300 134 002.



Designer Ceramic Tiles

The designer range is elegant and shaped for design flexibility. Uniquely striking, with colour integrity and low maintenance. These state of the art tiles offer an exclusive streamlined look, with minimalist textures that compliment a modern home.

SHINGLE

EARTH



Finish: Satin

BLUESTONE



Finish: Satin

ECLIPSE



Finish: Matt

FOSSIL



Finish: Satin


BASALT



ASPHALT



Finish: Matt



ONYX





NIGHT QUARTZ



Finish: Satin



ARTLINE

EARTH



Finish: Satin

BLUESTONE



Finish: Satin

ECLIPSE



Finish: Matt

FOSSIL



Finish: Satin

Finish: Satin


BASALT



ASPHALT



Finish: Matt



ONYX





NIGHT QUARTZ



Finish: Satin

WAVE

EARTH



Finish: Satin



Finish: Satin


Finish: Satin

BASALT

ASPHALT


FOSSIL





Finish: Satin

NIGHT QUARTZ



Finish: Satin




BLUESTONE



Finish: Satin

ECLIPSE




Finish: Matt



Finish: Matt







Terracotta Tiles

Meaning 'baked earth' in Italian, terracotta, as the name suggests, is a natural clay product that has been used throughout the ages for protection against the elements. Boral terracotta tiles are manufactured using select clays that are kiln-fired to temperatures of 1100°C, resulting in a strong-yet-lightweight roofing material of exceptional quality that is long lasting.

FRENCH

BARLEY STONE



Finish: Matt

GHOST GUM GREY



Finish: Matt

JAFFA RED



Finish: Matt

ANTIQUE BRONZE



Finish: Matt

FELDSPAR



Finish: Matt

CRIMSON BLAZE



Finish: Matt

The outstanding colour performance is achieved through the firing process known as vitrification. Clay and glaze materials fired at high temperatures melt and fuse together resulting in a finished tile resistant to harsh UV exposure.

WILD CHOC



Finish: Matt

ECLIPSE



Finish: Matt

FRENCH

SYDNEY RED



Finish: Unglazed

COTTAGE RED



Finish: Random Glaze

AUTUMN LEAF



Finish: Glazed

SLATE GREY



Finish: Glazed

SUNSET RED



Finish: Random Glaze

FEDERATION



Finish: Random Glaze

MAHOGANY



Finish: Glazed

EBONY



Finish: Glazed

SIENA RED



Finish: Glazed

FIRE GLOW



Finish: Random Glaze

BURGUNDY



Finish: Glazed





SWISS

EBONY



Finish: Glazed

SYDNEY RED



Finish: Unglazed

SLATE GREY



Finish: Glazed

AUTUMN LEAF



Finish: Glazed

MAHOGANY



Finish: Glazed

CRIMSON BLAZE



Finish: Matt



Concrete Tiles

Modern concrete tiles are made from sand and cement with a pigmented colour coat. This can replicate the appearance of a broad array of distinctive tile designs, while remaining relatively cost-effective.

VOGUE

SHALE



CHARCOAL GREY



Premium: Colour Through

LINEA

CHARCOAL GREY



Premium: Colour Through

GUNMETAL



STONEWALL







TAUPE





Linea: Charcoal Grey



CONTOUR


QUARTZ



SHALE



CHARCOAL GREY



Premium: Colour Through

TAUPE



GUNMETAL



EBONY



WALNUT



PEAT





Contour: Walnut



SLIMLINE

SHALE




GUNMETAL



EBONY





OCHRE



MACQUARIE

QUARTZ



GUNMETAL



EBONY



STONEWALL



TWILIGHT



CLASSIC RED



WALNUT



DARK CHOCOLATE



OCHRE





Macquarie: Walnut



Boral Sampler



Homeowners can visit **www.boralsampler.com.au** for visual inspiration and information on roof tiles as well as other Boral materials.

Roof Tile Guide



Learn more with Boral's handy Guide to Roof Tiles. Available for free at www.boral.com.au

Contact

t: 1300 134 002 www.boral.com.au/rooftiles





BORAL SELECTION CENTRES

Emu Plains - MacKellar St, Emu Plains, 2750 Wyee - 288 Tooheys Road, Bushells Ridge, 2259

Important Information: Product information contained in this leaflet is correct at the time of printing however is subject to change without notice. Some photos featured in this brochure are artist's impressions of how Boral roof tiles will look on a roof. Some images are computer generated. Please ensure you view a tile display before making a final decision. Colours shown are indicative only and should not be used for final selection. Colours are subject to change without notice. Check print date prior to product selection. Roof tile colours may vary in shades throughout the manufacturing process therefore it is important that roof tiles are blended consistently across the roof. At Boral Roofing, all tiles are manufactured to the requirements of Australian Standard 2049 Roof tiles. Please ask for a copy of the Boral Roofing guarantee before making your purchase. During transportation and installation small blemishes such as scuffing and chip marks may occur. These are not considered a production fault and will not detract from the performance of the roof tile. © Copyright Boral Roofing – all right reserved 2017. Boral, the Boral Roo, build something great, and boral.com.au are trade marks or registered trade marks of Boral Limited or Boral Montoro Pty Ltd trading as Boral Roofing or Boral Roof Tiles in Australia, other countries, or both. If these and other Boral trade markes there in this information with a trade mark symbol (® or TM), these symbols indicate Australian registered or common law trade marks or service marks or service names may be trade marks or service marks or service marks or service names may be trade marks or common law trade marks in other countries. Other product, company or service names may be trade marks or service marks or service marks or service marks or common law trade marks in other countries. Other product, company or service names may be trade marks or service marks or servic